Features

Truck	Standard	Options
48V permanent magnet synchronous drive motor	•	
Hydraulic power unit	•	
PU drive wheel	•	
1150mm fork length	•	
540mm outside fork width	•	
48V/80Ah lithium battery(EVE)	•	
Balance wheels	•	
Double load wheels	•	
Different length of forks		0
Different width of outside fork		0
Single load wheel		0
48V/105Ah lithium battery (EVE)		0
48V/125Ah lithium battery (CATL)		0
Cab		
Multi-function tiller	•	
Horn	•	
JSB	•	
Key switch		0
Controls and instruments		
Electric steering(stand-on type)	•	
Systech controller	•	
Interactive meter	•	
Electronic lifting limitation	•	
PIN code access	•	
Safety		
Emergency disconnect switch		
Turning deceleration(stand-on type)	•	
Other		
48V30A charger		0
48V50A charger		0



HANGCHA GROUP CO., LTD.

Factory site: 666 Xiangfu Road, Hangzhou, Zhejiang, China (311305)

Tel: +86-571-88926735 88926755 Fax: +86-571-88926789 88132890

sales@hcforklift.com www.hcforklift.com

HANGCHA GROUP CO., LTD. reserves the right to make any changes without notice concerning colors, equipment, or specifications detailed in this brochure, or to discontinue individual models. The colors of trucks, delivered may differ slightly from those in brochures.





Follow us on Facebook







































ISO1400 IS045001:2018 IS014001:2015 IS09001:2015



Download "Hangcha Forklift" App

X SERIES

HI-RANGE PALLET TRUCK WITH LITHIUM POWER

With capacity of 2,000 to 3,000kg

Making Material Handling Easier





HANGCHA provides Li-ion battery (LiFePO4) with 6 years or 12000 hours warranty.



INNOVATIVE SOLUTIONS NEW POWER NOW

Innovative, reliable lithium-ion technology (Lithium Iron-Phosphate), which are developed jointly by HANGCHA and EVE. Battery cells and modules are from EVE, with reliable quality, exclusively for HANGCHA.

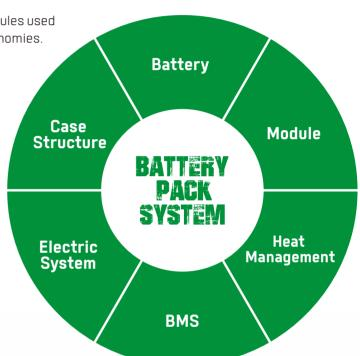
- / We use square lithium iron phosphate batteries and modules used in large quantities by commercial vehicles in mature economies.
- / Safe and effective: Charging efficiency as high as 95%.
- / Quick charging.
- / Long-working: 2000 charging cycles, capacity retention greater than 80%.
- / Maintenance-free: Battery does not require manual maintenance.
- / Green and clean: Pollution-free, zero emissions.



Rapid charging and opportunity charging ensure continuous availability of vehicles

Allow for fast full charging or boost charging. They are maintenance free and do not require a battery change when used for multi-shift operations.







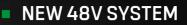
POWERFUL DESIGN TO INCREASE PRODUCTIVITY



X SERIES HI-RANGE ELECTRIC PALLET TRUCK

Your reliable, powerful and connected working machine.

X series Hi-range electric pallet truck are a new generation of products newly developed by Hangcha for warehousing and logistics applications. Using the advanced permanent magnet brushless drive technology and equipped with a new 48V system, the products have advanced performance, comfortable, safe and reliable operations and low use and maintenance costs, and are ideal tools for loading, unloading and handling palletized goods in warehouses, supermarkets, workshops and homes.





COMFORTABLE

SAFE

RUGGED ON THE OUTSIDE.

111 HELSAN

Made of high-strength steel plates that are molded by stamping, the vehicle exterior is robust, durable and high-grade, and meets environmental protection requirements.

HIGH PERFORMANCE

- With high power drive motor, provides fast travel speed and good gradeability.
- The permanent magnet synchronous drive system has excellent performance and low energy consumption. The 48V power supply system has less heat generated.
- With the VCU control, the vehicle can be controlled accurately, stably and more efficiently.



Pedestrian typeImage: Colspan="2">Km/h
Travel speed
(laden)Image: Colspan="2">To %
Gradeability
(laden)(2t)Image: Colspan="2">Stand-on typeImage: Colspan="2">Stand-on typeImage: Colspan="2">Of %
Of %
Gradeability
(laden)(2t)Image: Colspan="2">To %
Gradeability
(laden)(2t)Image: Colspan="2">To %
Gradeability
(laden)(2t)Image: Colspan="2">Stand-on typeImage: Colspan="2">Of %
Gradeability
(laden)(2t)Image: Colspan="2">To %
Gradeability
(laden)(2t)Image: Colspan="2">To %
Gradeability
(laden)(2t)

3

10.70

6

NCH

The electronic steering provided for the standard configuration enables easier and more flexible operation.

APPEARANCE

The X series Hi range electric pallet truck adopts a professional industrial design of exterior and a series family design. The vehicle has a smooth vivid profile and a fully ergonomic design, following the latest exterior design trend.







ENJOY YOUR WORK.

Customer can choose different width of outside fork and length of forks to fit variable pallet The new torsion bar - equipped auxiliary wheel system enables the vehicle to drive stably.



The standing driving pedal with shock-absorbing design significantly improves standing driving comfort and reduces long-time driving fatigue.

RELIABILITY

- With the low center of gravity design and a high-strength steel frame structure, the vehicle frame has a large residual load capacity.
- The hydraulic power unit applied to provide low noise, low vibration, smooth lifting and landing reliable operation.

30



NEW TILLER

- The novelly developed tiller is compact and stylish.
- Displayed turtle speed function applied to move slowly and helps to stack goods in narrow spaces.



PIN code access



COMFORT

- Optimized designing structure to offer a good visibility and easy entrance of the pallet.
 Using non-contact proximity switch, it can provides long
- life and reliable operation.
- The compact body and big rounded design provide an ideal operation in limited space, and the wedge designed chassis greatly increases the passing ability.



 Optimized rod which is stable, reliable and subject to a small force



8

MORE PROTECT



Water-proof plugs and connectors applied to provide a reliable protection to electric system.



The integral metal rear hood can withstand external impact.



The stamped fork with higher strength and impact resistance, and guided fork prongs, further improve operation efficiency.

Pedestrian type use the new design drive system, the drive motor will not accompany the tiller rotation, it can keep all the cable connect to the drive motor avoid being bent.

PROTECT YOUR Investment

WITH THREE BRAKING TYPES: Releasing brake, reversing brake and emergency brake, the driving safety has been ensured.



The applied slope anti-slip function ensures the safety of the operation.

N R. W. W. H.

The emergency button on the tiller head can effectively avoid the harm to the driver.

5

Lifting limitation switch to offer protection to the loads from damaging.

MAINTENANCE

- All shafts installed lubricated shaft sleeve and oil cup, provide convenientmaintenance and long service life.
- Rear cover can be completely open, operator can see all the components, so the maintenance is very convenient.

The fault information can be checked directly via the interactive instruments instead of the manual.

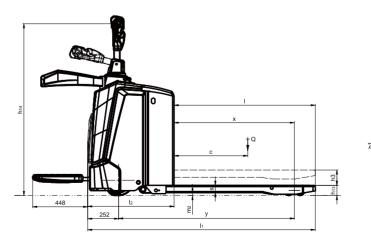




Technical data

Distinguishing mark	1.1	Manufacturer		HANGCHA GROUP CO.,LTD.	
	1.2	Manufacturer's type designation		CBD20-XT1S-SI	CBD30-XT1S-SI
	1.5	Rated capacity	Q (kg)	2000	3000
	1.6	Load centre distance	c (mm)	600	600
	1.8	Load distance, centre of drive axle to fork	x (mm)	912/980	912/980
	1.9	Wheelbase	y (mm)	1364/1432	1364/1432
Weight	2.1.1	Service weight	(kg)	610	610
	3.1	Tyres: solid rubber, superelastic, pneumatic, polyurethane		PU	PU
	3.2	Tyre size, front	(mm)	Ø250×80	Ø250×80
assis	3.3	Tyre size, rear	(mm)	Ø83×80	Ø83×80
lyres, chassis	3.4	Additional wheels (dimensions)	(mm)	Ø125×50	Ø125×50
lyre	3.5	Wheels, number front/rear (* = driven wheels)	(mm)	1x +2/4	1x +2/4
	3.6	Tread, front	b10 (mm)	505	505
	3.7	Tread, rear	b11 (mm)	370	370
	4.4	Lift	h3 (mm)	125	125
	4.15	Height, lowered	h13 (mm)	85	85
Dimensions	4.19	Overall length	l1 (mm)	1854	1854
	4.20	Length to face of forks	l2 (mm)	704	704
	4.21	Overall width	b1/b2 (mm)	770	770
	4.22	Fork dimensions DIN ISO 2331	s/e/I(mm)	60/170/1150	60/170/1150
Dim	4.25	Fork spread	b5 (mm)	540/680	540/680
	4.32	Ground clearance, centre of wheelbase	m2 (mm)	23	23
	4.34.1	Aisle width for pallets 1000 x 1200 crossways	Ast (mm)	2064[2502]1]	2064(2502)1)
	4.34.2	Aisle width for pallets 800 × 1200 lengthways	Ast (mm)	2114[2552]2]	2114(2552)21
	4.35	Turning radius	Wa (mm)	1695(2132)	1695(2132)
e	5.1	Travel speed, laden/unladen	(km/h)	9.5/12.5	7.5/12.5
Performance data	5.2	Lift speed, laden/unladen	(m/s)	0.05/0.07	0.04/0.07
	5.3	Lowering speed, lade/unladen	(m/s)	0.06/0.06	0.05/0.04
	5.8	Max. gradeability, laden/unladen	(%)	10/16	6/16
Electric- engine	6.1	Drive motor rating S2 60 min	(kW)	2.2	2.2
	6.2	Lift motor rating at S3	(kW)	2.2	2.2
	6.4	Battery voltage/nominal capacity	(V)/(Ah)	48/80	48/80
	6.4.1	Optional battery voltage/nominal capacity	(V)/(Ah)	48/105 48/125	48/105 48/125
	8.1	Type of drive unit		Permanent magnet synchronous	Permanent magnet synchronous

Note: 1) According to VDI2198 standard+430mm. 2)According to VDI2198 standard+236mm.





25-

~~~~

\*\*\*\*\*\*\*

Maintenance-free permanent magnet synchronous motor.

### Technical data

|                        | 1.1    | Manufacturer                                               |            | HANGCHA GROUP CO.,LTD.       |                              |  |
|------------------------|--------|------------------------------------------------------------|------------|------------------------------|------------------------------|--|
| Distinguishing<br>mark | 1.2    | Manufacturer's type designation                            |            | CBD20-XT1-SI                 | CBD30-XT1-SI                 |  |
|                        | 1.5    | Rated capacity                                             | Q (t)      | 2000                         | 3000                         |  |
|                        | 1.6    | Load centre distance                                       | c (mm)     | 600                          | 600                          |  |
|                        | 1.8    | Load distance, centre of drive axle to fork                | x (mm)     | 912/980                      | 912/980                      |  |
|                        | 1.9    | Wheelbase                                                  | y (mm)     | 1340/1406                    | 1340/1406                    |  |
| Weight                 | 2.1.1  | Service weight                                             | (kg)       | 450                          | 450                          |  |
| Tyres, chassis         | 3.1    | Tyres: solid rubber, superelastic, pneumatic, polyurethane |            | PU                           | PU                           |  |
|                        | 3.2    | Tyre size, front                                           | (mm)       | Ø250×80                      | Ø250×80                      |  |
|                        | 3.3    | Tyre size, rear                                            | (mm)       | Ø83×80                       | Ø83×80                       |  |
|                        | 3.4    | Additional wheels (dimensions)                             | (mm)       | Ø125×50                      | Ø125×50                      |  |
|                        | 3.5    | Wheels, number front/rear (x = driven wheels)              | (mm)       | 1x +2/4                      | 1x +2/4                      |  |
|                        | 3.6    | Tread, front                                               | b10 (mm)   | 475                          | 475                          |  |
|                        | 3.7    | Tread, rear                                                | b11 (mm)   | 370                          | 370                          |  |
|                        | 4.4    | Lift                                                       | h3 (mm)    | 125                          | 125                          |  |
| Dimensions             | 4.15   | Height, lowered                                            | h13 (mm)   | 85                           | 85                           |  |
|                        | 4.19   | Overall length                                             | l1 (mm)    | 1745                         | 1745                         |  |
|                        | 4.20   | Length to face of forks                                    | l2 (mm)    | 595                          | 595                          |  |
|                        | 4.21   | Overall width                                              | b1/b2(mm)  | 735                          | 735                          |  |
|                        | 4.22   | Fork dimensions DIN ISO 2331                               | s/e/I (mm) | 60/170/1150                  | 60/170/1150                  |  |
|                        | 4.25   | Fork spread                                                | b5 (mm)    | 540/680                      | 540/680                      |  |
|                        | 4.32   | Ground clearance, centre of wheelbase                      | m2 (mm)    | 23                           | 23                           |  |
|                        | 4.34.1 | Aisle width for pallets 1000 × 1200 crossways              | Ast (mm)   | 2064[2502]1]                 | 2064(2502) <sup>1)</sup>     |  |
|                        | 4.34.2 | Aisle width for pallets 800 × 1200 lengthways              | Ast (mm)   | 1986(2356) <sup>2)</sup>     | 1986(2356) <sup>2)</sup>     |  |
|                        | 4.35   | Turning radius                                             | Wa (mm)    | 1550/1616                    | 1550/1616                    |  |
| Performance<br>data    | 5.1    | Travel speed, laden/unladen                                | (km/h)     | 6/6                          | 6/6                          |  |
|                        | 5.2    | Lift speed, laden/unladen                                  | (m/s)      | 0.05/0.07                    | 0.04/0.07                    |  |
|                        | 5.3    | Lowering speed, lade/unladen                               | (m/s)      | 0.06/0.06                    | 0.05/0.04                    |  |
|                        | 5.8    | Max. gradeability, laden/unladen                           | (%)        | 10/20                        | 6/20                         |  |
| Electric-<br>engine    | 6.1    | Drive motor rating S2 60 min                               | (kW)       | 2.2                          | 2.2                          |  |
|                        | 6.2    | Lift motor rating at S3 15 %                               | (kW)       | 2.2                          | 2.2                          |  |
|                        | 6.4    | Battery voltage/nominal capacity                           | (V)/(Ah)   | 48/80                        | 48/80                        |  |
|                        | 6.4.1  | Optional battery voltage/nominal capacity                  | (V)/(Ah)   | 48/105                       | 48/105                       |  |
|                        | 8.1    | Type of drive unit                                         |            | Permanent magnet synchronous | Permanent magnet synchronous |  |
|                        |        | Type of drive unit                                         |            | Permanent magnet synchronous | Permanent magnet synchronous |  |

Note: 1) According to VDI2198 standard+370mm. 2)According to VDI2198 standard+206mm.

